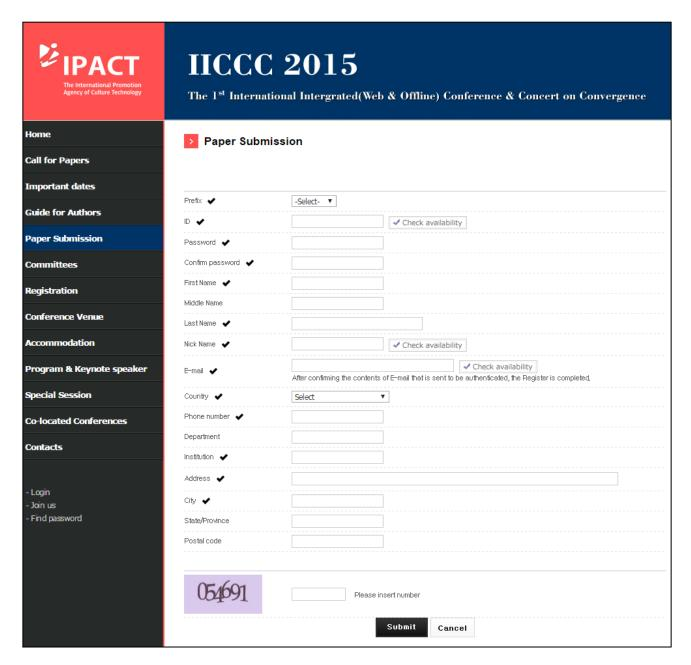
- 1. Visit our conference website: www.ipact.kr/eng/iconf/iiccc2016
- 2. Click to Paper Submission Menu



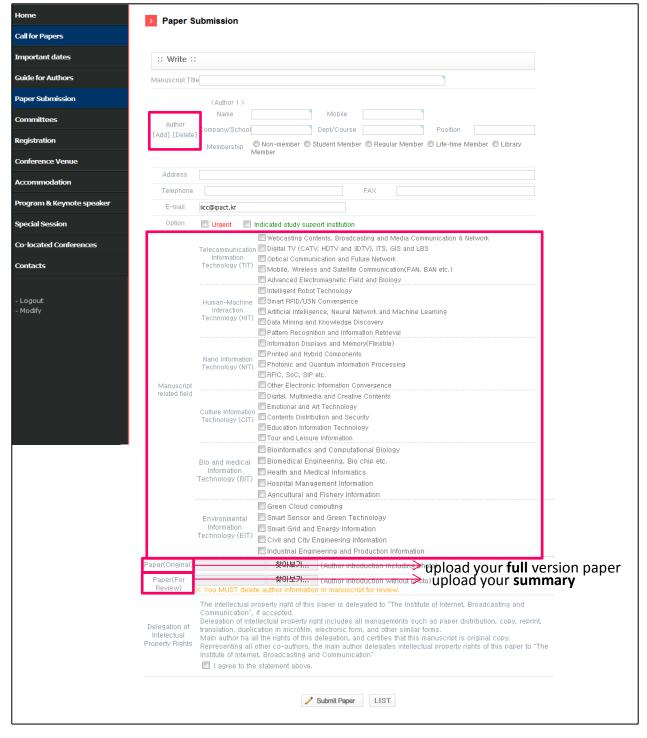
- 3. When you go to Paper Submission Menu, you will see the screen like the below to login.
- 4. If you do not have registered ID, please click 'Join us'



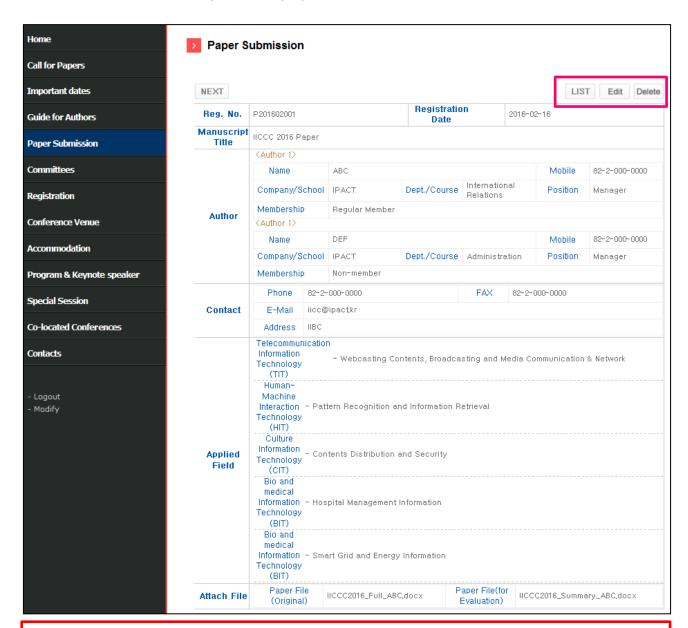
- 5. Please register on our website. The registered ID & PW is only used for paper submission.
- 5-1. If you already registered, please skip this page.



- 6. When you login you will see the page like below.
- 7. Please fill in all blanks needed for your paper's information basic data of the paper such as Author, Topic most related, Detailed category of the topic.
- 8. You can add authors included in your paper.
- 9. Once you are done, please click submit to upload.



- 6. Once the paper is uploaded, you will see like the below.
- 7. You are able to EDIT or Delete your paper.
 - Edit: Add or Delete author's information (email, contact, affiliation, etc.),
 Re-upload your revised paper.
 - Delete: Cancel uploaded paper



[******IMPORTANT*******]

If the paper needs to be revised, please edit, then inform to IICCC 2016 Secretariat via e-mail (iicc@ipact.kr).